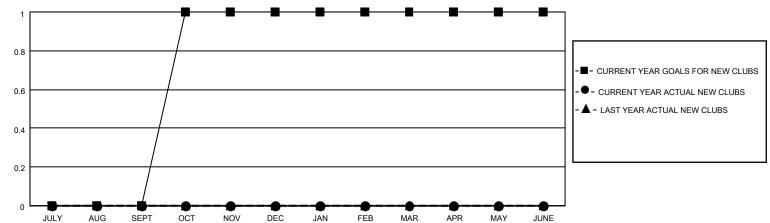
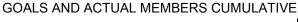
MONTHLY MEMBERSHIP PROGRESS REPORT

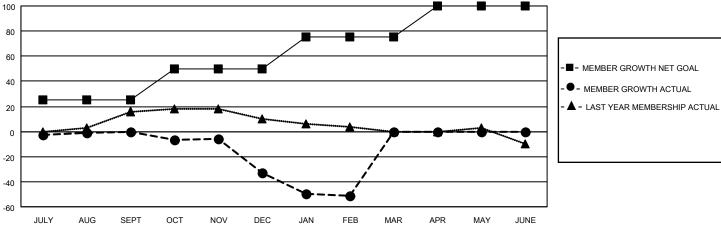
LOCATION INDIANA District 25 G Results as of: 2/28/2023

Clubs RESULTS FOR 2022-2023				Members RESULTS FOR 2022-2023			
JULY/AUG/SEPT	0	0	0	JULY/AUG/SEPT	25	22	20
OCT/NOV/DEC	1	0	2	OCT/NOV/DEC	25	14	45
JAN/FEB/MAR	0	0	0	JAN/FEB/MAR	25	11	27
APR/MAY/JUNE	0	0	0	APR/MAY/JUNE	25	0	0









DROPPED CLUBS: 2		21 CLUBS OF 48 ADDED 1 OR MORE NEW MEMBERS	GENDER DISTRIBUTION		
		WORL NEW MEMBERS	MALE	824 (68.50%)	
			FEMALE	379 (31.50%)	
DROPPED MEMBERS			NON BINARY	0 (0.00%)	
	4.5		PREFER NOT TO ANSWER	0 (0.00%)	
DECEASED	15				
CLUB CANCELLED	20	CLICK HERE FOR CUMULATIVE	TOTAL FAMILY UNIT MEMBERS 276		
OTHER	57	MEMBERSHIP DATA			
TOTAL	92		FAMILY MEMBERS PAYING HALF DUES 140		